

Pedestrian crossing behaviour in signalized crossings in middle size cities in Greece

UNIVERSITY OF THESSALY

Department of Civil Engineering Pedion Areos, Volos, Greece

Nikolaos Eliou

Associate Professor

neliou@uth.gr

Athanasios Galanis

Dr Transportation Engineer atgalanis@uth.gr

14 – 16 May 2012, Schwechat, Austria



Introduction



- Pedestrians cross the streets without noticing the incoming traffic, usually because their attention is distracted.
- > Pedestrians usually miscalculate the traffic gaps.
- > Pedestrians walk across the street, usually due to lack of space on sidewalks.
- Pedestrians cross the streets in midblock location or out of designated crosswalks.
- > Pedestrians do not follow the indications of the traffic lights.

Objective



- Examination of the pedestrian crossing behaviour in 12 signalized crosswalks across main and collector urban arterials in the center of the city Volos, Greece.
- > Collection of video data and analysis with a new software: Captiv L2100.
- > Pedestrians were categorized according to their sex and age:
- Sex (men, women).
- Age (<20, 20-50, >50 years old).
- Traffic light (green, red).
- > Main questions of the study:
- How much is the pedestrian crossing time.
- How much is the pedestrian crossing speed.
- Do pedestrians cross the street with red or green traffic light.

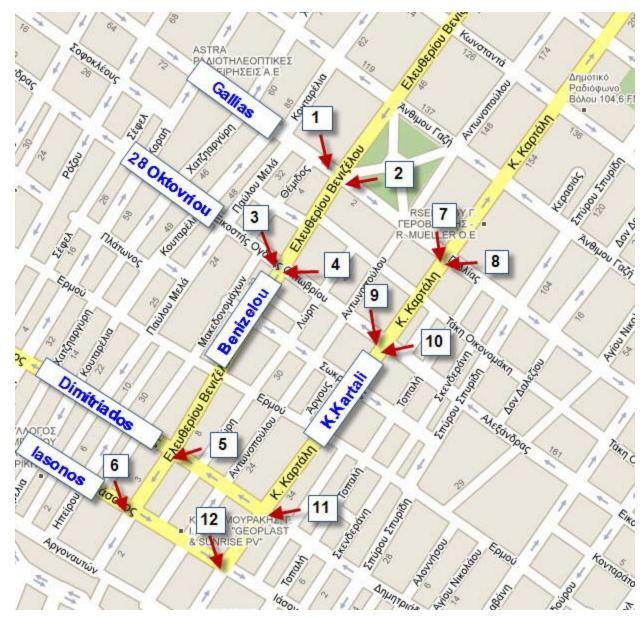
Study area: City of Volos

- Medium scale Greek city
- Thessaly, central Greece
- Important harbor
- Population of 120.000 citizens





Study area: Center of the city





Crosswalks No1 and No2







Crosswalks No3 and No4








Crosswalks No5 and No6





Crosswalks No7 and No8






Crosswalks No9 and N10



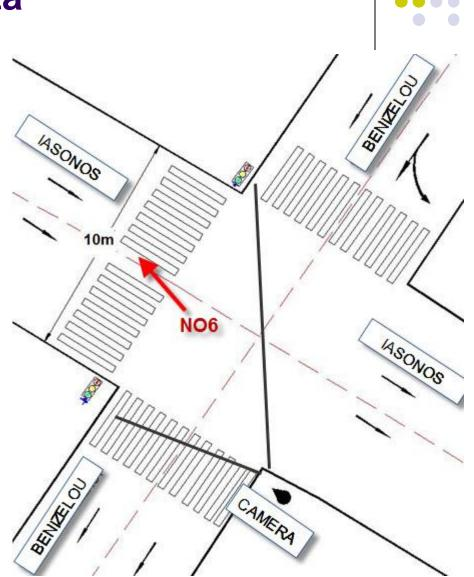


Crosswalks No11 and No12



Collection of Video Data

- > June 2010
- Peak traffic hours:12:00-14:00
- Video camera
- Full vision of each crosswalk
- Duration of video data in each crosswalk: 30 min



Data analysis (Captiv L2100)

- Description Protocol
- Code: 020mrs (abbreviation of the characteristic)
- Coding: 020 man red start (analytic presentation of the characteristic)
- Class: 1man
- C: Colour of each code



Code	Coding	Recoding	Class	Init	P	(
020mrs	020 man red start	020 man red start	1 man		_	
020mrt	020 man red stop	020 man red stop	1 man			
2050mrs	2050 man red start	2050 man red start	2 man		711	
2050mrt	2050 man red stop	2050 man red stop	2 man		111	
50mrs	50 man red start	50 man red start	3 man			
50mrt	50 man red stop	50 man red stop	3 man			
020mgs	020 man green start	020 man green start	4 man			
020mgt	020 man green stop	020 man green stop	4 man			
2050mgs	2050 man green start	2050 man green start	5 man		111	
2050mgt	2050 man green stop	2050 man green stop	5 man		111	
50mgs	50 man green start	50 man green start	6 man			
50mgt	50 man green stop	50 man green stop	6 man			
020wrs	020 woman red start	020 woman red start	1 woman			
020wrt	020 woman red stop	020 woman red stop	1 woman		TTT	
2050wrs	2050 woman red start	2050 woman red start	2 woman		<u>III</u>	
2050wrt	2050 woman red stop	2050 woman red stop	2 woman		111	
50wrs	50 woman red start	50 woman red start	3 woman		++++	
50wrt	50 woman red stop	50 woman red stop	3 woman			
020wgs	020 woman green start	020 woman green start	4 woman			
020wgt	020 woman green stop	020 woman green stop	4 woman			
2050wgs	2050 woman green start	2050 woman green start	5 woman		111	
2050wgt	2050 woman green stop	2050 woman green stop	5 woman		1///	
50wgs	50 woman green start	50 woman green start	6 woman		ĦĦ	
50wgt	50 woman green stop	50 woman green stop	6 woman			

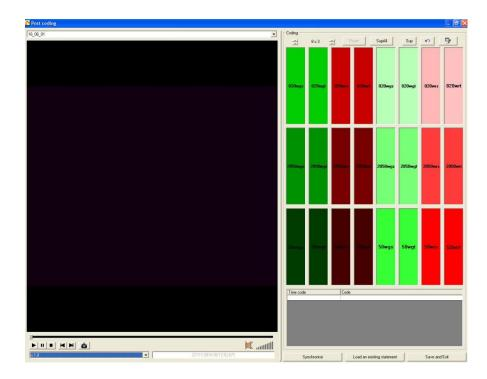
Video Configuration


- Formation of the "Video Configuration" file.
- > Creation of the file with the entrance of the videos in the project.
- Characterization of each video according to its description name, the save location of the file, the start and end time and its duration (about 15min).

16_06_01	and a second		End time	Duration	Fps	Top synchro	С
	G:WIDEOS_PHD_1\16_06_01.	27/11/2010 08:12:52.671	27/11/2010 08:27:56.991	00:15:04.320	25		
16_06_02	G:\VIDEOS_PHD_1\16_06_02.	27/11/2010 08:13:21.562	27/11/2010 08:28:32.481	00:15:10.919	25		
16_06_03	G:\VIDEOS_PHD_1\16_06_03.	27/11/2010 08:13:21.921	27/11/2010 08:28:30.200	00:15:08.279	25		
16_06_04	G:\VIDEOS_PHD_1\16_06_04.	27/11/2010 08:13:22.281	27/11/2010 08:29:03.401	00:15:41.120	25		
16_06_05	G:\VIDEOS_PHD_1\16_06_05.	27/11/2010 08:13:22.687	27/11/2010 08:29:26.807	00:16:04.120	25		
16_06_06	G:\VIDEOS_PHD_1\16_06_06.	27/11/2010 08:13:21.156	27/11/2010 08:29:52.476	00:16:31.320	25		
21_06_01	G:\VIDEOS_PHD_1\21_06_01.	27/11/2010 08:13:47.031	27/11/2010 08:28:50.550	00:15:03.519	25		
21_06_02	G:\VIDEOS_PHD_1\21_06_02.	27/11/2010 08:13:47:375	27/11/2010 08:28:52.215	00:15:04.840	25		
21_06_03	G:\VIDEOS_PHD_1\21_06_03.	27/11/2010 08:13:47.859	27/11/2010 08:29:50.859	00:16:03.000	25		
21_06_04	G:\VIDEOS_PHD_1\21_06_04.	27/11/2010 08:13:48.234	27/11/2010 08:28:58.434	00:15:10.200	25		
21_06_05	G:\VIDEOS_PHD_1\21_06_05.	27/11/2010 08:13:48.703	27/11/2010 08:28:55.303	00:15:06.600	25		
21_06_06	G:\VIDEOS_PHD_1\21_06_06.	27/11/2010 08:13:46.625	27/11/2010 08:29:05.024	00:15:18.399	25		

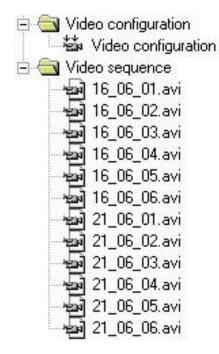
Video Sequence

- > Reference of each button to a coding and its identification colour.
- Running of the videos and marking of each pedestrian start and stop time, based on the coding.
- > Ability to stop the video (pause), play it back or synchronize it in a selected time when a pedestrian crossed the street.
- All the registrations were saved in a "Post Coding" file, which refers to the start and stop time of the pedestrian crossing according to the coding.



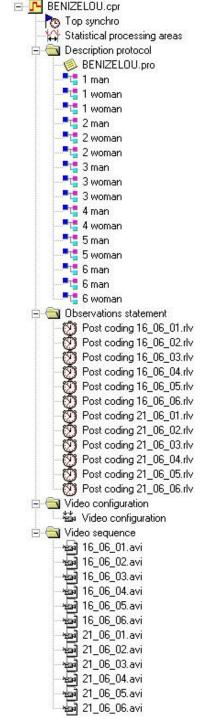


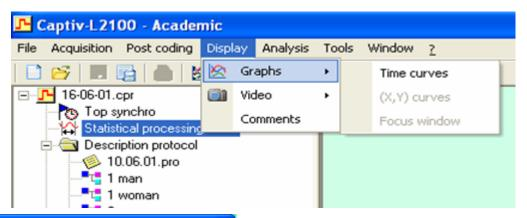
Video Sequence



Post Coding

Time code	Code	Coding	Recoding	Class
27/11/2010 08:13:16.761	50mgs	50 man green start	50 man green start	6 man
27/11/2010 08:13:21.286	50mgt	50 man green stop	50 man green stop	6 man
27/11/2010 08:13:24.129	2050wgs	2050 woman green start	2050 woman green start	5 woman
27/11/2010 08:13:29.333	2050wgt	2050 woman green stop	2050 woman green stop	5 woman
27/11/2010 08:13:39.490	020wgs	020 woman green start	020 woman green start	4 woman
27/11/2010 08:13:43.963	020wgt	020 woman green stop	020 woman green stop	4 woman
27/11/2010 08:13:49.179	50mgs	50 man green start	50 man green start	6 man
27/11/2010 08:13:52.763	50wgs	50 woman green start	50 woman green start	6 woman
27/11/2010 08:13:54.374	50mgt	50 man green stop	50 man green stop	6 man
27/11/2010 08:13:57.973	50wgt	50 woman green stop	50 woman green stop	6 woman
27/11/2010 08:14:30.998	50mrs	50 man red start	50 man red start	3 man
27/11/2010 08:14:31.661	50wrs	50 woman red start	50 woman red start	3 woman
27/11/2010 08:14:33.496	50mrs	50 man red start	50 man red start	3 man
27/11/2010 08:14:35.039	50mrt	50 man red stop	50 man red stop	3 man
27/11/2010 08:14:36.535	50wgt	50 woman green stop	50 woman green stop	6 woman
27/11/2010 08:14:37.853	50mrt	50 man red stop	50 man red stop	3 man
27/11/2010 08:14:55.239	50wgs	50 woman green start	50 woman green start	6 woman
27/11/2010 08:14:55.239	50wgs	50 woman green start	50 woman green start	6 woman
27/11/2010 08:15:01.337	50wgt	50 woman green stop	50 woman green stop	6 woman
27/11/2010 08:15:01.337	50wgt	50 woman green stop	50 woman green stop	6 woman
27/11/2010 08:15:01.337	2050wgs	2050 woman green start	2050 woman green start	5 woman
27/11/2010 08:15:06.416	2050wgt	2050 woman green stop	2050 woman green stop	5 woman
27/11/2010 08:17:15.994	020mgs	020 man green start	020 man green start	4 man
27/11/2010 08:17:17.088	2050wgs	2050 woman green start	2050 woman green start	5 woman
27/11/2010 08:17:19.799	020mgt	020 man green stop	020 man green stop	4 man





🔀 Time curves										
🔍 🍕 🔍 🔍 🎼	四十 21/	/6/2010 22:22:51	.380 📕							
1 man 020 man red start- 020 man red stop-										
020 woman red start- 1 woman 020 woman red stop-										
2 man 2050 man red start- 2050 man red stop-						L				
2050 woman red start- 2 woman 2050 woman red stop-				1						
50 over man red start- 3 man 50 over man red stop-										
50 over woman red start- 3 woman 50 over woman red stop-]							
4 man 020 man green start- 020 man green stop-			L							
020 woman green start- 4 woman 020 woman green stop-										
2050 man green start- 5 man 2050 man green stop-				1						
2050 woman green start- 5 woman 2050 woman green stop-]	ſ			[[
50 over man green start- 6 man 50 over man green stop-		[[1
50 over woman green start- 6 woman 50 over woman green stop-	L									
	22:08:09.218	22:10:39.278 2	2:12:19.978	22:14:00.678	22:15:41.378	22 : 21	/6/2010 2	2:18:42.540	20:43.477	22:23:13.538

Time curves

Statistical processing areas

- After the creation of the post coding file, all the data were exported in the excel software for further analysis.
- > The basic benefit of this analysis procedure was the speed, convenience and reliability of the process, comparing to the manually video analysis.

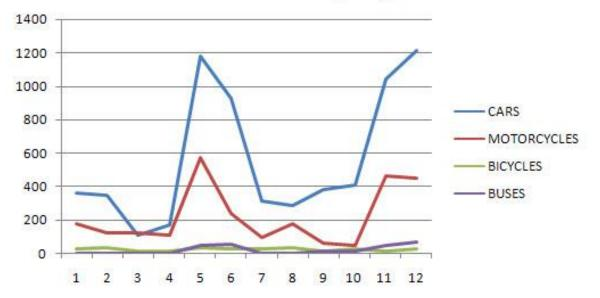
🛍 Statistic	al processing areas					
& - ≩	i 🔛 🐼 Σ 🕅					
Equation : Em	nployé de bureau - Angle Coude >	90				
N	Start time	End time	Duration	% Duration	Interval	
91	11/03/2002 16:11:25.180	11/03/2002 16:11:26.260	00:00:01.080	1.223	00:00:01.880	
92	11/03/2002 16:11:28.140	11/03/2002 16:11:29.700	00:00:01.560	1.766	00:00:00.640	
93	11/03/2002 16:11:30.340	11/03/2002 16:11:30.860	00:00:00.520	0.589	00:00:05.200	
94	11/03/2002 16:11:36.060	11/03/2002 16:11:36.220	00:00:00.160	0.181	00:00:01.320	
95	11/03/2002 16:11:37.540	11/03/2002 16:11:37.740	00:00:00.200	0.226	00:00:02.680	
96	11/03/2002 16:11:40.420	11/03/2002 16:11:40.460	00:00:00.040	0.045	00:00:08.280	
97	11/03/2002 16:11:48.740	11/03/2002 16:11:48.900	00:00:00.160	0.181	00:00:02.120	
98	11/03/2002 16:11:51.020	11/03/2002 16:11:52.380	00:00:01.360	1.540	00:00:04.200	
99	11/03/2002 16:11:56.580	11/03/2002 16:11:58.380	00:00:01.800	2.038	00:00:00.640	
100	11/03/2002 16:11:59.020	11/03/2002 16:11:59.300	00:00:00.280	0.317	00:00:01.080	
101	11/03/2002 16:12:00.380	11/03/2002 16:12:00.780	00:00:00.400	0.453	00:00:01.520	
102	11/03/2002 16:12:02.300	11/03/2002 16:12:03.060	00:00:00.760	0.861		
Average :			00:00:00.866	0.980	00:00:01.179	
Total : 102			00:01:28.320	100.00	00:01:59.080	•

	AGE	SEX	R/G	TIME	V
1	2	A	к	4,98	1,81
2	2	A	ĸ	7,91	1,14
3	3	A	ĸ	6,86	1,31
4	3	A	K	4,83	1,86
5	2	Г	K	5,08	1,77
6	2	Г	к	5,76	1,56
7	2	Г	к	6,49	1,39
8	3	Г	ĸ	7,23	1,24
9	3	Г	К	4,83	1,86
10	1	A	n	6,93	1,30
11	1	А	п	7,86	1,15
12	1	A	п	6,71	1,34
13	1	A	п	6,81	1,32
14	1	A	п	6,93	1,30
15	1	A	п	7,47	1,20
16	1	A	П	7,20	1,25
17	2	A	п	7,63	1,18
18	2	A	П	7,63	1,18
19	2	A	п	5,66	1,59
20	2	A	п	9,38	0,96
21	2	A	п	6,41	1,40
22	2	A	п	7,45	1,21
23	2	A	п	7,71	1,17
24	2	A	п	6,23	1,44
25	2	A	п	6,01	1,50
26	2	A	п	5,41	1,66
27	2	A	п	6,26	1,44
28	2	A	п	7,24	1,24
29	2	A	п	8,42	1,07
30	2	A	п	7,74	1,16
31	2	A	п	5,46	1,65
32	2	A	п	7,21	1,25
33	3	A	п	5,84	1,54
34	3	A	п	7,03	1,28
35	3	A	п	7,24	1,24
36	3	A	п	7,93	1,13
37	3	A	п	5,23	1,72

Traffic flow (1hr)

Traffic (1hr)	1	2	3	4	5	6	7	8	9	10	11	12
Vehicle	360	348	108	168	1176	924	312	288	384	408	1044	1212
Motorcycle	180	120	120	108	576	240	96	180	60	48	468	456
Bicycle	24	36	12	12	36	24	24	36	12	24	12	24
Bus	0	0	0	0	48	60	0	0	12	12	48	72

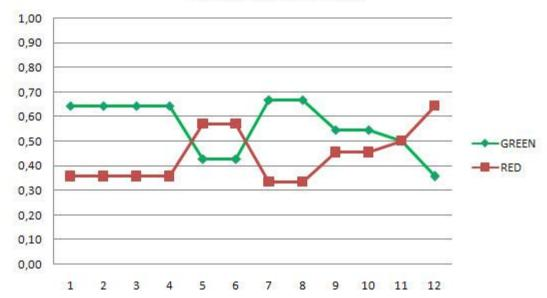
Traffic flow (1hr)



Time (sec)	1	2	3	4	5	6	7	8	9	10	11	12
Green	45	45	45	45	30	30	50	50	30	30	35	25
Red	25	25	25	25	40	40	25	25	25	25	35	45
Sum	70	70	70	70	70	70	75	75	55	55	70	70
%Green	0,64	0,64	0,64	0,64	0,43	0,43	0,67	0,67	0,55	0,55	0,50	0,36
%Red	0,36	0,36	0,36	0,36	0,57	0,57	0,33	0,33	0,45	0,45	0,50	0,64

Traffic light duration (sec)

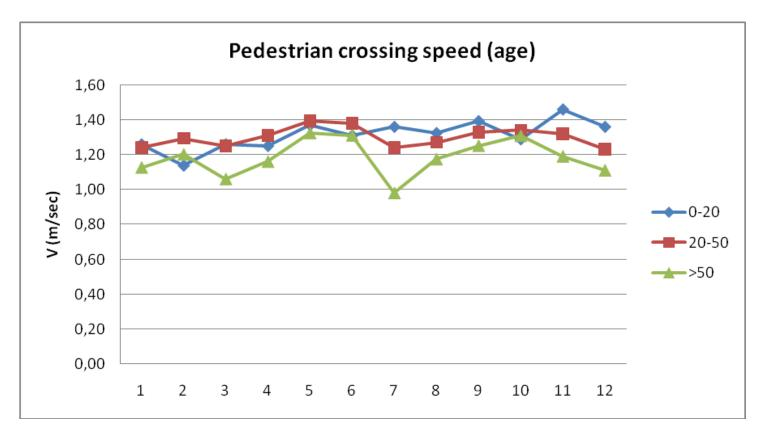
Traffic light phase (%)



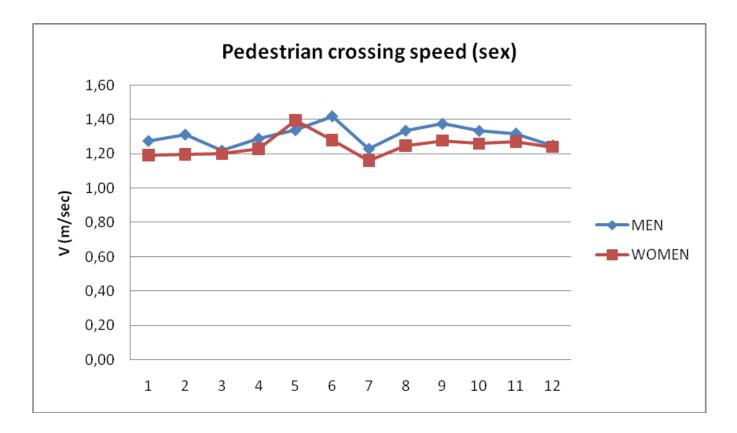
Pedestrians crossing during the red traffic light (%)

Red%	1	2	3	4	5	6	7	8	9	10	11	12	AV
0-20	0,63	0,00	0,21	0,30	0,00	0,24	0,08	0,44	0,44	0,17	0,18	0,00	0,23
20-50	0,25	0,59	0,5 7	0,35	0,56	0,53	0,85	0,44	0,44	0,57	0,45	1,00	0,55
50+	0,13	0,41	0,21	0,35	0,44	0,24	0,08	0,11	0,11	0,26	0,36	0,00	0,22
Men	0,25	0,37	0,36	0,52	0,44	0,71	0,31	0,22	0,22	0,39	0,45	0,25	0,37
Women	0,75	0,63	0,64	0,48	0,56	0,29	0,69	0,78	0,78	0,61	0,55	0,75	0,63
Sum	1,00	1,00	1,00	1,00	1,00	1,00	1,00	1,00	1,00	1,00	1,00	1,00	1,00

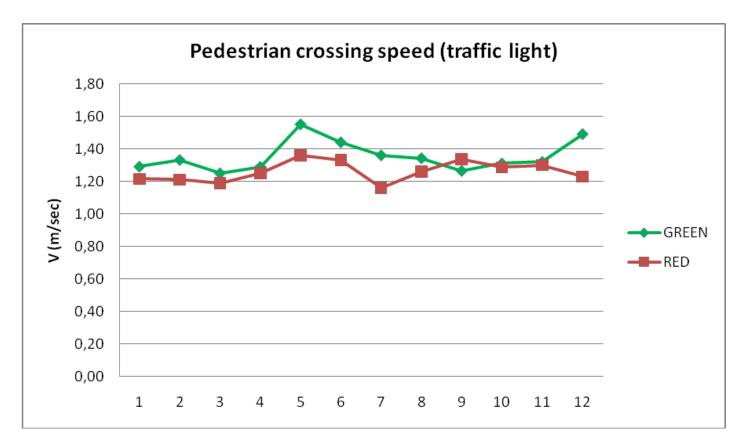
L (m)	5,5m	5,5m	4,5m	4,5m	9m	10m	5,5m	5,5m	4,5m	4,5m	9m	9m	
V (m/sec)	1	2	3	4	5	6	7	8	9	10	11	12	AV
0-20	1,26	1,14	1,26	1,25	1,37	1,31	1,36	1,32	1,39	1,29	1,46	1,36	1,31
20-50	1,24	1,29	1,25	1,31	1,39	1,38	1,24	1,27	1,33	1,34	1,32	1,23	1,30
50+	1,13	1,20	1,06	1,16	1,32	1,31	0,98	1,17	1,25	1,31	1,19	1,11	1,18



L (m)	5,5m	5,5m	4,5m	4,5m	9m	10m	5,5m	5,5m	4,5m	4,5m	9m	9m	
V (m/sec)	1	2	3	4	5	6	7	8	9	10	11	12	AV
Men	1,28	1,31	1,22	1,29	1,34	1,42	1,23	1,34	1,38	1,33	1,32	1,25	1,31
Women	1,19	1,20	1,20	1,23	1,39	1,28	1,16	1,25	1,28	1,26	1,27	1,24	1,25



L (m)	5,5m	5,5m	4,5m	4,5m	9m	10m	5,5m	5,5m	4,5m	4,5m	9m	9m	
V (m/sec)	1	2	3	4	5	6	7	8	9	10	11	12	AV
Red	1,29	1,33	1,25	1,29	1,55	1,44	1,36	1,34	1,27	1,31	1,32	1,49	1,35
Green	1,22	1,21	1,19	1,25	1,36	1,33	1,16	1,26	1,34	1,29	1,30	1,23	1,26



Conclusions



- The implementation of the Captiv L2100 software was a very useful tool to analyze the pedestrian crossing behaviour with convenience, reliability and speed, using video data.
- > The three age groups resulted in a balanced sample:
- 23% (<20 years old)
- 50% (20-50 years old)
- 27% (>50 years old)
- More women walk during the morning peak hours (shopping, unemployment, unable to drive a car):
- 40% (men)
- 60% (women)
- Pedestrians mainly cross the street illegally where the vehicle traffic flow and speed are lower.
- 85% (green traffic light)
- 15% (red traffic light)

Conclusions

- > Older pedestrians cross the streets with lower speed:
- V=1,31m/sec (<20 years old)
- V=1,30m/sec (20-50 years old)
- V=1,18m/sec (>50 years old)
- > Men cross the streets faster than women:
- V=1,31m/sec (men)
- V=1,25m/sec (women)
- > Pedestrians cross the street faster during the red traffic light:
- V=1,35m/sec (red)
- V=1,26m/sec (green)
- > The highest crossing speed (1,55m/sec) was noticed during the red light phase across a main urban arterial crosswalk.
- > Women and pedestrians 20-50 years old crossed the street more often during the red traffic light phase.



Conclusions



- Pedestrians usually respect the traffic light indications, crossing the street only when they judge that there is a safe traffic gap.
- Pedestrians' crossing behaviour is influenced on their physical skills and road safety education.
- > Target:
- Better understanding of pedestrian crossing behaviour in urban crosswalks
- Implementation of focused remedial actions according to a pedestrian road safety audit procedure.



Thank you!



<u>Contact</u>: atgalanis@uth.gr neliou@uth.gr

